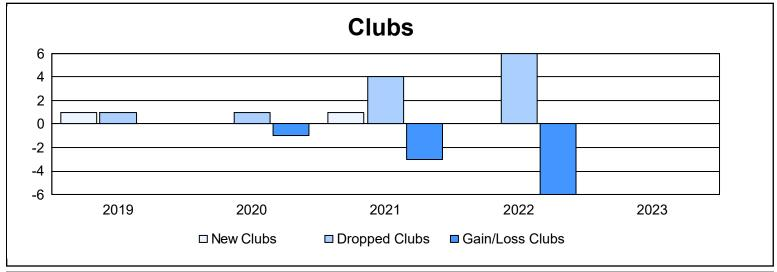
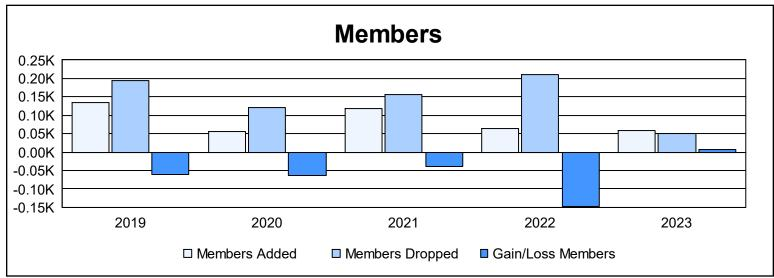
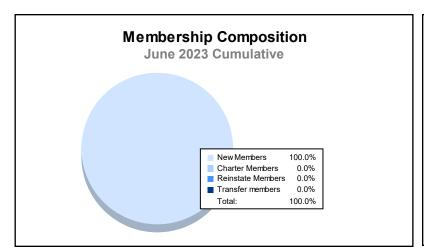
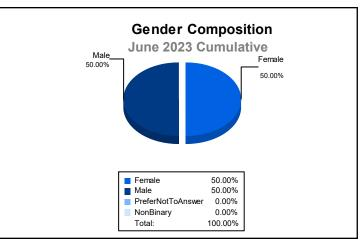
District LA 1 As of June 2023 Cumulative

Year	New Clubs	Dropped Clubs	Gain/ Loss Clubs	New Members	Charter Members	Reinstate Members	Transfer Members	Total Member Added	Total Members Dropped	Gain/ Loss Members
2018-2019	1	1	0	79	25	15	16	135	195	-60
2019-2020	0	1	-1	33	3	19	2	57	120	-63
2020-2021	1	4	-3	85	25	1	6	117	155	-38
2021-2022	0	6	-6	46	2	14	1	63	211	-148
2022-2023	0	0	0	58	0	0	0	58	51	7
Average	0	2	-2	60	11	10	5	86	146	-60









MBR0065 Page 2 of 2 5/10/2024 0:26:54PM